Spring Cleaning Guide

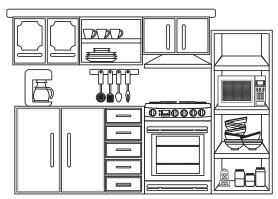


All Rooms:

Have A Trash Bag Handy
Clean Any Cobwebs off Walls & Ceilings
Go Through Closets & Cabinets and Declutter
Vacuum & Damp Mop Floors
Deep Clean Carpets & Rugs
Take Down & Wash Curtains
Wipe Down Blinds, If You Have Them
Clean And/Or Replace Furnace Filter
Have Separate Boxes for Throw-Away Items and Donations
Vacuum & Dust Under Furniture
Dust Off Furniture & All Surfaces
Treat Wooden Furniture with Wood Oil
Wash Windows & Window Frames
Dust Off House Plants & Repot If Necessary
Change All Vacuum Cleaner Filters


KITCHEN:

Have a Trash bag For Throw Aways
Check Pantry & Refrigerator for expired foods
Throw Out What You Are No Longer Using
Wipe Shelves & Inside of Refrigerator
Go Through Freezer & Throw Out Expired Foods
Clean Vent Hood & Filter, If You Have One
Clean Stovetop & Oven
Clean Filter(s) of Dishwasher
Organize Pantry
Organize Refrigerator
Get Rid Of Toxic Cleaners
Have Knives & Scissors Professionally Sharpened




BATHROOMS

Have a Trash bag For Throw Aways
Go Through Drawers & Throw Out Unneeded Items
Take Expired Medications to Appropriate Stations
Wipe Down Shelves & Drawers
Clean Faucets & Showerheads with Vinegar
Get Rid Of Toxic Cleaners



BEDROOMS:

Wash All Bed Linens
Air Pillows & Blankets
Rotate or Flip Mattresses
Stow Away Winter Clothing
In Kids' Rooms, Sort out Clothes that Are Too Small
In Kids' Rooms, Sort out Old & Broken Toys
Clean Toys
Wash Stuffed Animals



Cleaning Essentials:

Rags & Scrub Brushes

Cellulose Sponges

Duster

VACUUM

Long-Handled Scrub Brush & Cleaning Cloth for Floors

Non-Toxic All-Purpose Cleaner (Such As Salsuds)

Powder Cleanser

White Vinegar

Lemons

Essential Oils (Such As Lemon, Tee Tree Etc)

Baking Soda

Have Knives & Scissors Professionally Sharpened



BONUS:

